

## E9B106-

base number

| Color       | Finish  |
|-------------|---------|
| Temperature | Options |

1.To build a product code in our configurator select the specify button on the base model # product page

2. To build a manual product code on this datasheet choose from the options listed below in blue font and add the suffix to the base model #

### GENERAL

| Series: Slim                    |  |
|---------------------------------|--|
| Brand: Platek                   |  |
| Division: Exterior              |  |
| Mounting Type: Post             |  |
| Mounting Location: Above Ground |  |
| Subcategory: Bollard            |  |

| PHYSICAL                                      |
|---|
| Shape: Rectangle                              |
| Length (mm): 116                              |
| Length (in): 4 1/16                           |
| Width (mm): 36                                |
| Width (in): 1 1/16                            |
| Height (mm): 500                              |
| Height (in): 19 11/16                         |
| Light Distribution: Direct                    |
| Screws: A4 stainless steel                    |
| Diffuser: Clear tempered glass                |
| Gasket: Gore (r) valve                        |
| Fixture Finish: GRY / ANT / COR               |
| Fixture Material: Extruded Aluminum           |
| Upon Request: Finishes - Black, White, Corten |
|   |

| ELECTRICAL   |
|--|
| Lamp Type: LED   |
| Input Wattage (W): 8.8   |
| Total Output Wattage (W): 8  |
| Dimming: Non-Dimmable  |
| Driver Included: Yes   |
| Driver Location: Integrated  |
| Driver Type: Constant Current - 120Vac   |
| Driver Class: Class 2  |
| Input Voltage (V): 120 - 277   |
| Constant Current (MA): 700   |
| Upon Request: Remote: 0-10Vdc dimming / Phase dimming / Non-<br>dimming 120/277Vac |

## LED

| Color Temperature (°K): 3000 / 4000  |  |
|--------------------------------------|--|
| Max. Delivered Lumen (lm): 600 / 625 |  |
| Nominal Lumen (lm): 1040 / 1080      |  |
| CRI: >80 CRI                         |  |
| Lamp Life (hrs): 60000               |  |
|                                      |  |

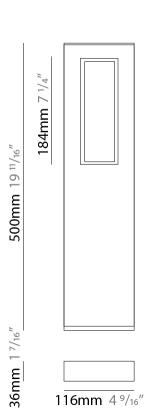
### OPTICAL

Optic°: 2 Openings

| RATINGS AND CERTIFICATIONS                           |
|--|
| Certified By: Certified for North American Standards |
| IP rating: IP65                                      |
| IK Rating: IK08                                      |
| Bug Rating: B0 U2 G0                                 |

| PROJECT   |  |  |
|-----------|--|--|
| TYPE      |  |  |
| SPECIFIER |  |  |
| QUANTITY  |  |  |
| DATE      |  |  |



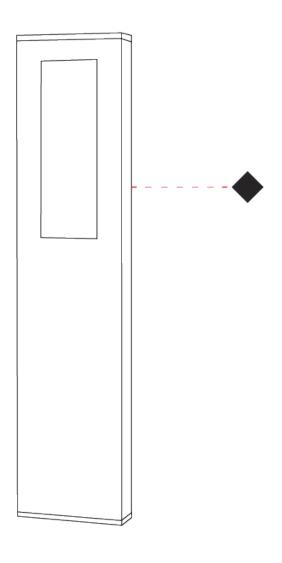






E9B106-

| PROJECT  |   |
|----------|---|
| YPE      |   |
| PECIFIER |   |
| QUANTITY |   |
| ATE      | _ |







### E9B121-

base number

Temperature Options

1.To build a product code in our configurator select the specify button on the base model # product page

2. To build a manual product code on this datasheet choose from the options listed below in blue font and add the suffix to the base model #

### GENERAL

| Series: Slim                    |
|---------------------------------|
| Brand: Platek                   |
| Division: Exterior              |
| Mounting Type: Post             |
| Mounting Location: Above Ground |
| Subcategory: Bollard            |

| Subcategory: Bollard                          |
|---|
| PHYSICAL                                      |
| Shape: Rectangle                              |
| Length (mm): 116                              |
| Length (in): 4 % 16                           |
| Width (mm): 36                                |
| Width (in): 1 <sup>7</sup> / <sub>16</sub>    |
| Height (mm): 800                              |
| Height (in): 31 $\frac{1}{2}$                 |
| Light Distribution: Direct                    |
| Screws: A4 stainless steel                    |
| Diffuser: Clear tempered glass                |
| Gasket: Gore (r) valve                        |
| Fixture Finish: GRY / ANT / COR               |
| Fixture Material: Extruded Aluminum           |
| Upon Request: Finishes - Black, White, Corten |
|   |

| ELECTRICAL   |
|--|
| Lamp Type: LED   |
| Input Wattage (W): 8.8   |
| Total Output Wattage (W): 8  |
| Dimming: Non-Dimmable  |
| Driver Included: Yes   |
| Driver Location: Integrated  |
| Driver Type: Constant Current - 120Vac   |
| Driver Class: Class 2  |
| Input Voltage (V): 120 - 277   |
| Constant Current (MA): 700   |
| Upon Request: Remote: 0-10Vdc dimming / Phase dimming / Non-<br>dimming 120/277Vac |

### LED

| Color Temperature (°K): 3000 / 4000  |  |
|--------------------------------------|--|
| Max. Delivered Lumen (lm): 600 / 625 |  |
| Nominal Lumen (lm): 1040 / 1080      |  |
| CRI: >80 CRI                         |  |
| Lamp Life (hrs): 60000               |  |
|                                      |  |


### OPTICAL

Optic°: 2 Openings

| RATINGS AND CERTIFICATIONS                           |  |  |  |  |
|--|--|--|--|--|
| Certified By: Certified for North American Standards |  |  |  |  |
| IP rating: IP65                                      |  |  |  |  |
| IK Rating: IK08                                      |  |  |  |  |
| Bug Rating: B0 U2 G0                                 |  |  |  |  |

| PROJECT   |  |
|-----------|--|
| ТҮРЕ      |  |
| SPECIFIER |  |
| QUANTITY  |  |
| DATE      |  |



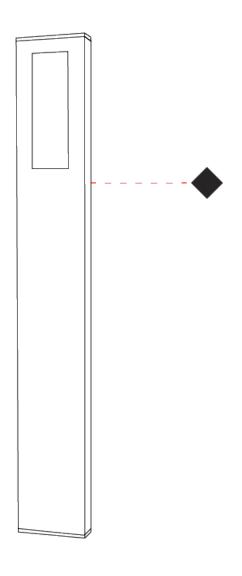






E9B121-

| ROJECT   |   |
|----------|---|
| YPE      | _ |
| PECIFIER | _ |
| UANTITY  | _ |
| ATE      | _ |








## **SLIM**

| PROJECT   |  |  |  |
|-----------|--|--|--|
| TYPE      |  |  |  |
| SPECIFIER |  |  |  |
| QUANTITY  |  |  |  |
| DATE      |  |  |  |

### **Fixture Finish**

| Gray - GRY |  |
|------------|--|
|            |  |
|            |  |
|            |  |
|            |  |
|            |  |
|            |  |





**Digital:** Not all screens are calibrated the same, and therefore, colors will appear differently between screens. **Physical:** When texture is involved, there will be variations in color, character and tone within a product series and between product families.





# **SLIM**

| PROJECT   |
|-----------|
| TYPE      |
| SPECIFIER |
| QUANTITY  |
| DATE      |
|           |

# **LEGEND**

|               |  |         |  | -                | ' LLED / DCD DCDW / LL   |
|---------------|--|---------|--|------------------|--|
| <u></u>       | floor-mounted  | ¥       | pivotable  | ⊛                | special LED (upon request) RGB, RGBW, tunable,<br>gold+, meat+, art+, fashion+                 |
| 7             | wall and ceiling: recessed and surface mounted               | C       | rotating   | 0                | warm dim / natural dimming LED   |
| $\uparrow$    | ceiling-mounted and wall-mounted                             | Œ       | illuminate tilted  | 0                | rechargeable battery powered   |
| $\rightarrow$ | wall-mounted   | T       | color of suspension cable                                    | in the second    | fixture with natural vivid LED (upon request)  |
| Y             | omni-directional light distribution                          | <b></b> | length of suspension cable                                   | CRI              | color rendering index  |
| À             | direct light distribution                                    |         | reflector degree selection                                   | (K)              | color temperature  |
|               | direct/indirect light distribution                           | s s     | super spot   | LM               | lumen (luminous flux)  |
| Y             | indirect light distribution                                  | *       | lens   | ₩)               | efficacy (lumens per watt)   |
|               | asymmetric light distribution                                | 8       | lens pack  | UGR              | Unified Glare Rating (UGR) range from 5-40   |
|               | aura light distribution                                      | 0       | shine ring   | *                | marine grade (AISI 316 stainless steel)  |
| R             | round wall or ceiling cut-out                                | 0       | integrated shine ring with diffuser                          | <b>3</b>         | walk on  |
| 7             | square wall or ceiling cut-out                               |         | free individual colors 01-29                                 | <b>②</b>         | drive on   |
| 4             | the supplied jig specifies the cutout dimensions             | Ĉ       | individual colors: 00 (free of charge), 01-25 (extra charge) | DSC              | Dark Sky Compliance  |
| <b>□</b> ++   | minimum distance (meters) lamp - object                      | •       | luminaire part to be colored (F1)                            | Ġ                | Americans with Disabilities Act (less than 4" off the wall located between 27"-84" from floor) |
| $\hat{\pm}$   | recessed depth   |         | luminaire part to be colored (F2)                            |                  | lamp protected against explosion   |
| 1             | ceiling thickness in mm                                      |         | luminaire part to be colored (F3)                            |                  | blown glass using traditional methods by master glass blower                                   |
| 1             | ceiling thickness selection                                  |         | luminaire part to be colored (F4)                            | <b>●</b> ⑨       | 100  |
|               | dimmable DP (phase), DV (0-10V), DD (dali), DS (step-dim)    |         | luminaire part to be colored (F5)                            |                  | protection class I, protection insulation  |
| <b>₽</b>      | included or excluded LED driver/transformer/<br>control gear | •       | color of 3-circuit adaptor                                   |                  | protection class II, protection insulation   |
| 8             | separately switchable  | $\odot$ | indirect diffuser  | . <b>.</b>       | ETL Certified to UL and CSA Standards  |
| <b>9</b>      | sensor   | O       | direct diffuser  | շ <b>(</b> Մ) սո | UL Certified to UL and CSA Standards   |
|               | remote control   | (1)     | ball-proof (upon request)                                    | <b>®</b> :       | CSA Certified to UL and CSA Standards  |
| J             | available upon request                                       | 9       | accessory  | <b>②</b>         | Certified for North American Standards   |

## **IP RATING**

| IP20 | protected against ingress of solid bodies greater than 12.5mm (finger)  |
|------|---|
| IP33 | protected against ingress of solid bodies greater than 2.5mm<br>protected against sprays of water up to 60 degrees from the vertical (rain)   |
| IP40 | protected against ingress of solid bodies greater than 1mm (wire) no protection against the ingress of moisture                               |
| IP43 | protected against ingress of solid bodies greater than 1mm (wire) protected against sprays of water up to 60 degrees from the vertical (rain) |
| IP44 | protected against ingress of solid bodies greater than 1mm (wire) protected against water splashed from all directions                        |
| IP54 | protected against limited ingress of dust (wet rooms/covered outdoor areas) protected against water splashed from all directions              |
| IP65 | protected against ingress of dust<br>protected against jets of water  |
| IP66 | protected against ingress of dust<br>protected against powerful jets of water or heavy seas   |
| IP67 | protected against ingress of dust<br>protected against immersion of water between 15cm - 1m for 30 minutes                                    |
| IP68 | protected against ingress of dust protected against immersion of water under pressure for long periods  |

## **IK RATING**

above the surface)

| IK02 | protected against 0.2 joules impact (equivalent to 0.25kg mass dropped from 80mm above the surface)   |
|------|---|
| IK03 | protected against 0.35 joules impact (equivalent to 0.25kg mass dropped from 140mm above the surface) |
| IK04 | protected against 0.5 joules impact (equivalent to 0.25kg mass dropped from 200mm above the surface)  |
| IK05 | protected against 0.7 joules impact (equivalent to 0.25kg mass dropped from 280mm above the surface)  |
| IK06 | protected against 1 joules impact (equivalent to 0.25kg mass dropped from 400mm above the surface)    |
| IK07 | protected against 2 joules impact (equivalent to 0.5kg mass dropped from 400mm above the surface) $$  |
| IKO8 | protected against 5 joules impact (equivalent to 1.7kg mass dropped from 300mm above the surface)     |
| IK09 | protected against 10 joules impact (equivalent to 5.0kg mass dropped from 200mm above the surface)    |

protected against 20 joules impact (equivalent to 5.0kg mass dropped from 400mm above the surface)

protected against 0.14 joules impact (equivalent to 0.25kg mass dropped from 56mm